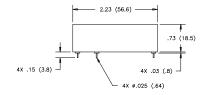
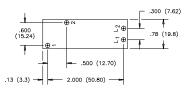


## 28-1800 Vdc

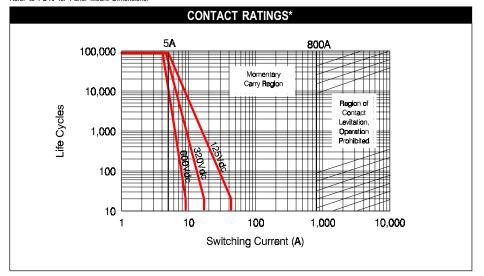
## Kilovac PD5 Make & Break Load Switching

## Kilovac PD5A235 Santa Barbara RELAY, SPST-N.O. CA, USA CAGE 18741





PCB Mount Version shown above is applicable to both PD5 and PD10. Refer to PD10 for Panel Mount Dimensions.



The load terminals should always be connected as follows: Common Contact (A2) positive; Other Contact negative.

PRODUCT SPECIFICATIONS						
Part Number	UNIT	PD5A	PD5B			
Contact Arrangement		SPST-NO	SPST-NC			
Contact Form		A**	B**			
Rated Resistive Load @ 320 Vdc	A	5	5			
Continuous Current Carry, Max. @ 85°C	A	15	15			
Overload @ 320 Vdc (make/break)	Α	20	20			
Life, (Mechanical/Rated Load)	cycles	500k/50k	500k/50k			
Contact Resistance, Max., end of life	ohms	0.010	0.010			
Dielectric at Sea Level						
Power Terminals to Coil & all other points	Vrms	1,800	1,800			
Shock, 11ms 1/2 Sine (peak)	G's peak	25 2				
Vibration, Sinusoidal (55-2000 Hz, peak)	G's	5				
Operating Ambient Temperature Range	°C	-40 to +85	-40 to +85			
Operate Time, Max., including Bounce @ 25°C	ms	10	10			
Release Time, Max., including Bounce @ 25°C	ms	10	10			
Insulation Resistance @ 500 Vdc, Min						
Initial/ End of Life	Mohm	100/50	100/50			
Weight, Nominal	g (lb)	57 (.125)	57 (.125)			

<sup>\*\*</sup> Contact factory for availability of other contact forms

## Features:

- · Vacuum dielectric for power switching
- · Excellent for control applications
- · PCB and panel mountings
- Rugged design for the most demanding applications, including seismic shock
- · Small size and weight
- · Low power consumption
- · No heat sinks required
- Vacuum-sealed; can operate in explosive and harsh environments
- · 2000V isolation across open contacts
- · Meets requirements of SAE ARD 50031

Nominal, Volts dc	12	24	125	Unit
Maximum Coil Voltage	14	28	130	Vdc
Pickup, Max. @ 85°C	8	16	80	
Hold, Min. @ 85°C	3.3	10	33	
Drop-Out, Min. @ -40°C	.5	1	5	
Coil Resistance (±10%)	70	290	4700	Ohms

Ratings listed are for 25°C, sea level conditions

Trainings listed are for 25 of sea level containons
PART NUMBER SELECTION
Sample Part No. PD5 A 2 3 5  Contact Form— A = SPST-NO B = SPST-NC C = SPDT (PCB ONLY)  Coil Voltage 2 = 12 Vdc, PCB Version 3 = 24 Vdc, PCB Version 5 = 125 Vdc, PCB Version A = 12 Vdc, PCB Version B = 24 Vdc, Panel Mount Version C = 125 Vdc, Panel Mount Version C = 125 Vdc, Panel Mount Version Power Terminals 3 = PCB Solder Connection 5 = Stud Terminal, Panel Mount
Mounting —

5 = PCB Mount

7 = Panel Mount